


Job Aids

Airgas Punchout: Cylinder Return Feature

Overview: This job aid demonstrates how to prepare cylinders and dewars for return with Airgas, including placing a pickup order in the Airgas punchout within Spartan Marketplace.

1. Each cylinder and liquid dewar from Airgas comes with a collar tag. Upon delivery from Airgas, the tag is complete (as pictured below).



- 2. When the cylinder or dewar is put into use, tear off the strip reading FULL.
- 3. When the cylinder or dewar is empty, tear off the strip reading IN USE.
- 4. When one or more cylinders or dewars are empty and ready for Airgas pickup, log into <u>Spartan Marketplace</u> and select the **Airgas** punchout.



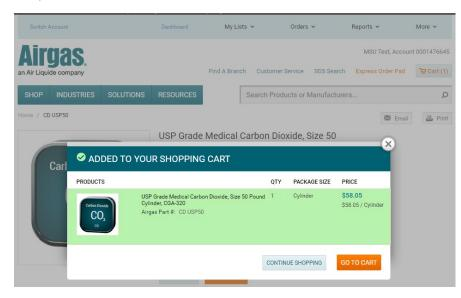
40TUT25v01 | Release date: 05/05/22 | This document is uncontrolled when printed or saved. | Page 1 of 3



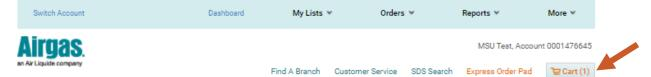


Job Aids

5. Search the cylinder you need to return, and add the item to the cart.



6. Once all necessary cylinder types are added to cart, click the go to cart button or the cart icon.



- 7. Complete the cart information.
 - a. Enter the number of new cylinders to order in the QTY field.
 - b. Enter the number of empty cylinders to be picked up in the Cylinders Returning field.

ADD TO LIST	\$58.05 / Cylinder Rental Rate	1	Estimated Ship Date 8/27/20	USP Grade Medical Carbon Dioxide, Si ze 50 Pound Cylinder, CGA-320 Airgas Part # CD USP50	Carbon Disside CO,
)	Cylinders Returning Update Remove			
art Subtotal: \$58.					
t Surcharge: \$2.	Product Surcharge: Taxes:				

c. Click update after changing either field. A notification will appear at the top of the page.



40TUT25v01 | Release date: 05/05/22 | This document is uncontrolled when printed or saved. | Page 2 of 3





Job Aids

8. Click the checkout button.

ITEMS IN CAR	रा (1)	Estimated Order Total:	\$0.00		
PRODUCT(S)		AVAILABILITY	QTY	PRICE	
Carbon Disside COO2 co	USP Grade Medical Carbon Dioxide, Si ze 50 Pound Cylinder, CGA-320 Airgas Part # CD USP50	Estimated Ship Date Not Available	0 1 Cylinders Returni 1 Update Remove	Rental Rate	IDD TO LIST
				Cart Subtotal: Taxes:	\$0.00 \$0.00
				Estimated Order Total:	\$0.00
REQUEST A QUOTE	ADD CART TO LIST			UPDATE ALL	CHECKOUT

- 9. After you complete the checkout process, the Airgas branch will receive a pickup request for the indicated location.
- 10. Upon arrival, the Airgas driver will scan the barcode of the empty cylinder or dewar and that will log the return in the Airgas system. The driver will leave a paper receipt that lists the barcode for departmental record.

40TUT25v01 | Release date: 05/05/22 | This document is uncontrolled when printed or saved. | Page 3 of 3

